

Industrial Textile Fabrication

NEW ZEALAND

How many people worked in the sector in 2018?

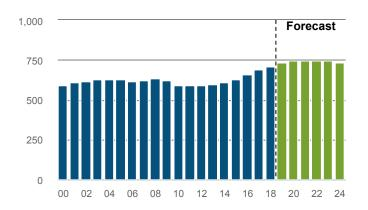
711 filled jobs

0.03% of 2,494,515 in New Zealand

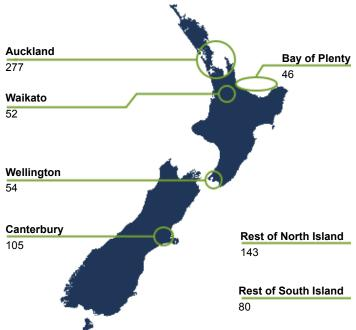
 CHANGE P.A
 2013-2018
 2018-2024

 Industrial Textile Fabrication
 3.5%
 0.6%

 Total New Zealand
 2.5%
 1.8%



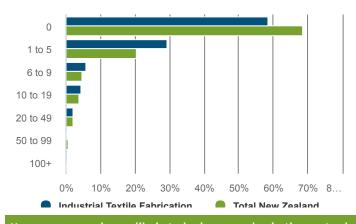
Where did people work in 2018?



How many businesses were in the sector in 2018?

163 business units

0.03% of 569,907 in New Zealand



What were the top 5 occupations in 2018?

711: top 5 occupations

100% of total Industrial Textile Fabrication in New Zealand

OCCUPATION	LEVEL 2018	CHANGE	
		13-18	18-24 (F)
Canvas Goods Maker	383	3.5%	-0.05%
Vehicle Trimmer	328	3.4%	-1.1%

How many people are likely to be in new roles in the sector between now and 2024?

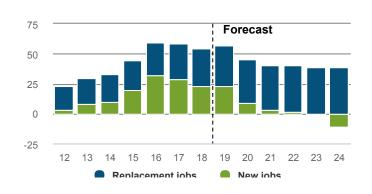
303 Total job openings

Total New Zealand: 1,138,017

Total job openings (2018-2024) consists of:

- New jobs: 46
- · Net Replacement job openings: 256

New job openings come from growth in total employment. Replacement job openings estimate individuals leaving an occupation (eg, retirement), net of individuals entering an occupation (eg, returning from parental leave).





Industrial Textile Fabrication

NEW ZEALAND

How many people were self-employed in 2018?

167 Self-employed

Workers in the Industrial Textile Fabrication are more likely to be self-employed than workers in New Zealand as a whole.

24% self-employment rate Total New Zealand: 17%

How productive was the sector in 2018?

\$42.8m GDP

0.02% of New Zealand GDP

CHANGE P.A	2013-2018	2008-2018
Industrial Textile Fabrication	4.3%	2.0%
Total New Zealand	3.3%	2.1%

\$64,618 GDP/FTE

Total New Zealand: \$107,400 0.5% P.A. change from 2013-2018.

What was the ethnicity of workers in 2013?

Total New Zealand: 0.4%.

European

100%

75%

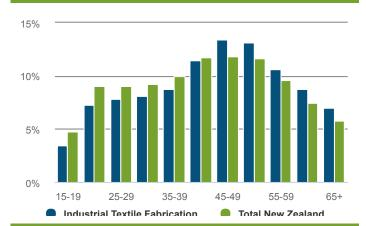
50%

25%

0%

30% 25% 20% 15% 00 02 04 06 08 10 12 14 16 18

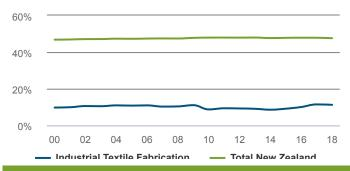
What was the age profile of workers in 2013?



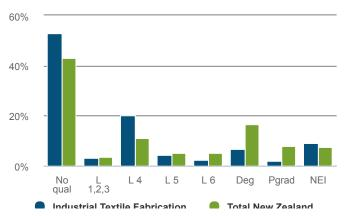
How many workers were female in 2018?

11% female

Total New Zealand: 48%



What were the workers highest quals in 2013?

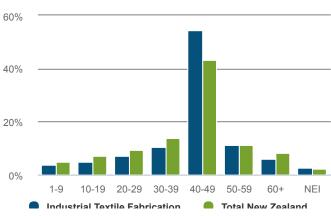


Pasifika

Asian

Other

How many hours were spent working in 2013?



Data source: Infometrics and Statistics New Zealand - This report relates specifically to the sector as defined by the client